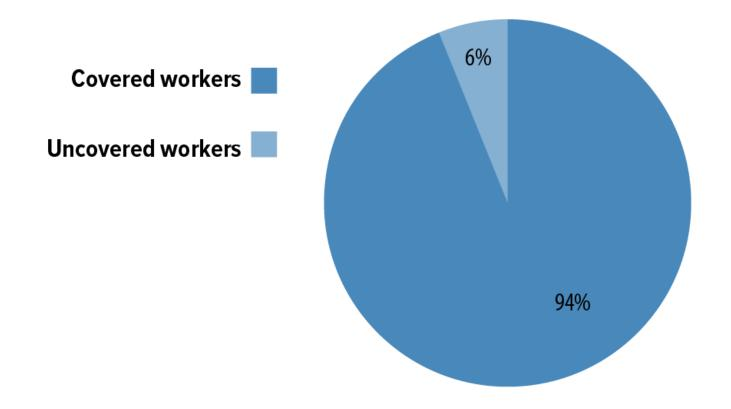


Social Security 101

Kathleen Romig Senior Policy Analyst Center on Budget and Policy Priorities

Social Security Covers Nearly All Americans

Percentage of workers contributing to Social Security

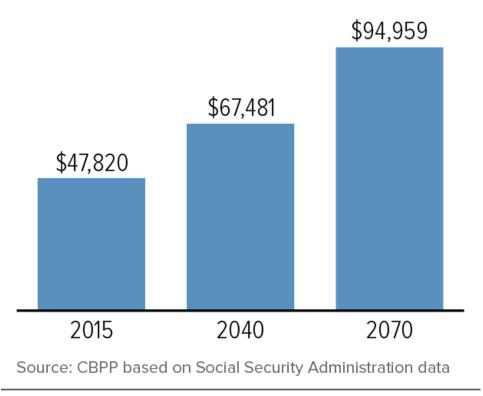


How We Pay For Social Security

Employee tax rate	6.2%
Employer tax rate	6.2%
Cap on taxable wages	\$118,500
What's taxed	EarningsContributions to 401(k)s
What's not taxed	 Fringe benefits (<i>employer-sponsored</i> heath care premiums, flexible spending accounts, etc.) Investment income Other sources of income

Future Workers Expected to Earn More

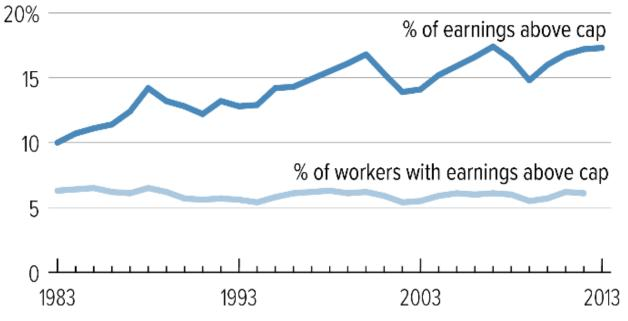
Average earnings of wage and salary workers in 2015 dollars



CENTER ON BUDGET AND POLICY PRIORITIES | CBPP.ORG

Rising Income Inequality Means Fewer Earnings Are Taxed

Percent of workers and earnings above Social Security's payroll tax cap



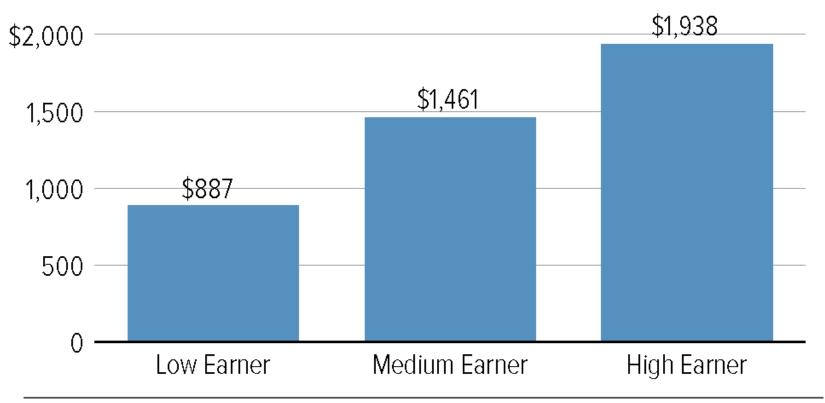
Note: Social Security's Payroll tax cap in 2016 is \$118,500 and rises annually to take account of increases in average wages.

Source: Social Security Administration, Annual Statistical Supplement, 2014

CENTER ON BUDGET AND POLICY PRIORITIES I CBPP.ORG

Social Security Benefits are Based on Earnings

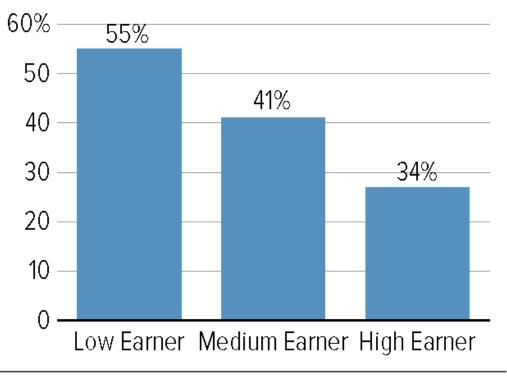
Monthly Benefit Amounts



CENTER ON BUDGET AND POLICY PRIORITIES | CBPP.ORG

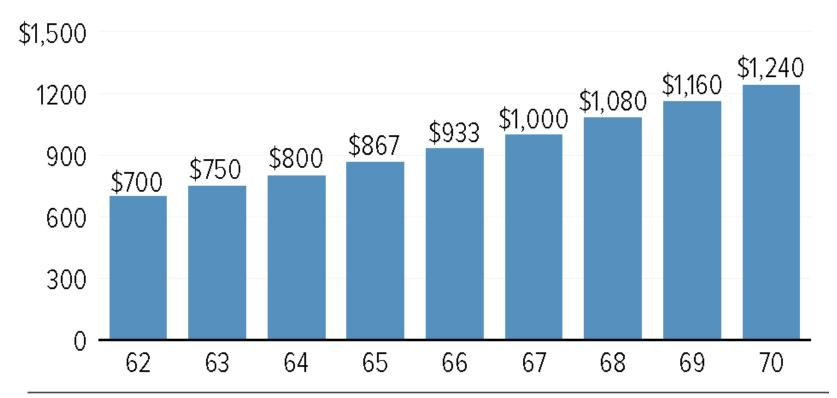
Social Security Benefits are Progressive

Replacement Rates



CENTER ON BUDGET AND POLICY PRIORITIES | CBPP.ORG

How Much You Get Depends on When You Retire



CENTER ON BUDGET AND POLICY PRIORITIES | CBPP.ORG

Raising Social Security's Full Retirement Age Cuts Benefits for *All* Retirees

Based on a \$1,000 monthly benefit at "full retirement age"*



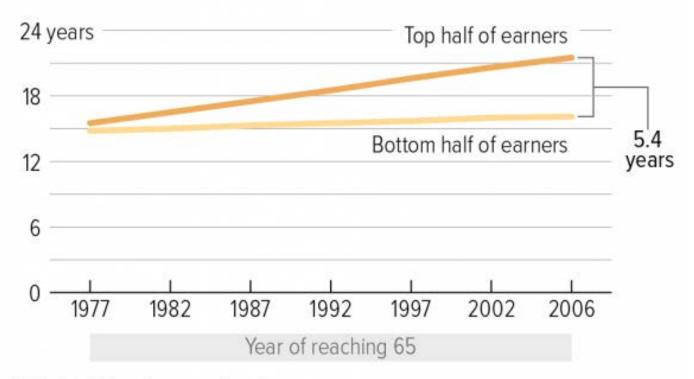
*The "full retirement age" is the age at which a retiree receives what are considered full benefits. Retirees who claim benefits before that age receive a lower monthly benefit, while those who wait to claim benefits at a later age receive a higher monthly benefit.

Source: CBPP based on Social Security Administration

CENTER ON BUDGET AND POLICY PRIORITIES | CBPP.ORG

Life Expectancy Rising Faster for Higher Earners

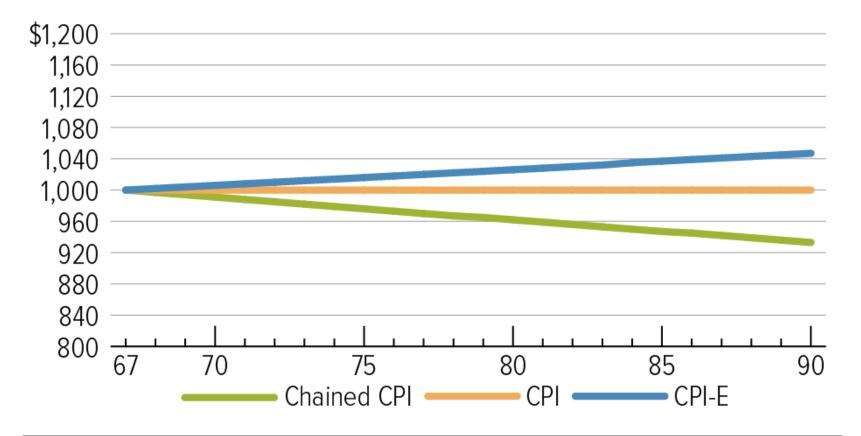
Years of life expectancy once a man* reaches age 65



*Male Social Security-covered workers

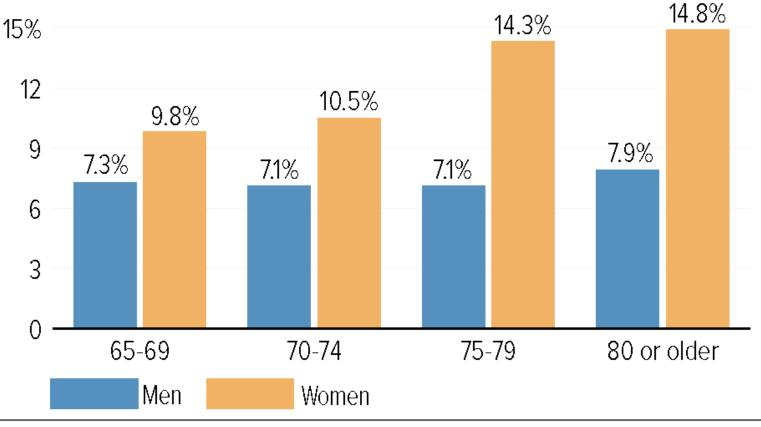
Source: Hilary Waldron, "Trends in Mortality Differentials and Life Expectancy for Male Social Security-Covered Workers, by Socioeconomic Status," Social Security Bulletin, Nov. 2007.

Changes to COLA Compound Over Time



CENTER ON BUDGET AND POLICY PRIORITIES | CBPP.ORG

Poverty Rates Rise with Age--Especially for Women



CENTER ON BUDGET AND POLICY PRIORITIES | CBPP.ORG