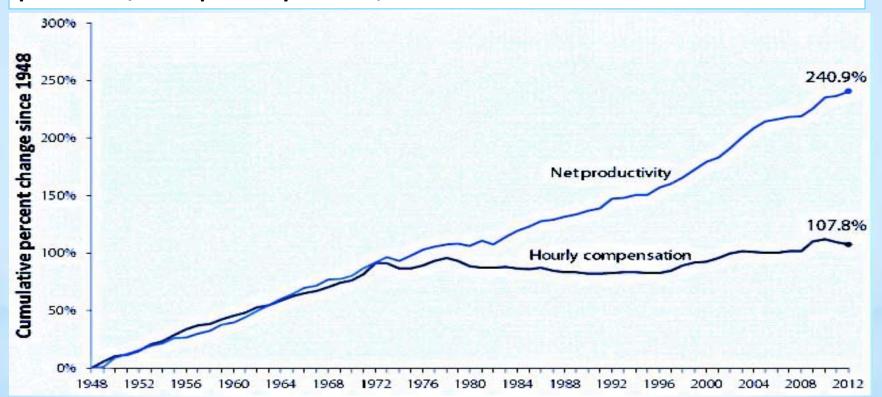


Rethinking the American Social Contract: Building On What Works

Tefere Gebre Executive Vice President January 30, 2014

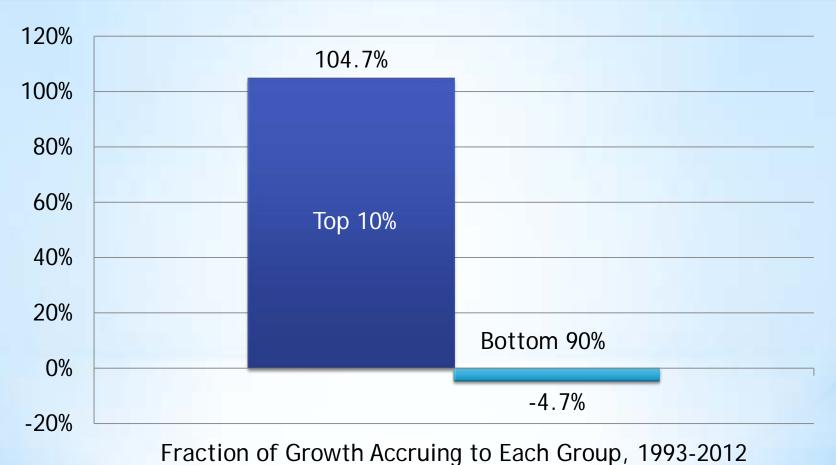
Decades of Stagnation for Workers

Cumulative change in total economy productivity and real hourly compensation of production/nonsupervisory workers, 1948–2012



Source: State of Working America, 2013

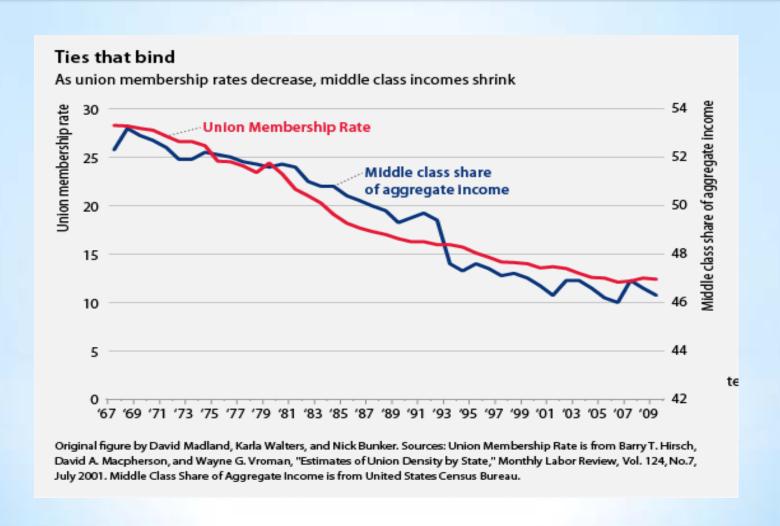
All Income Growth Goes to Top 10%, And Then Some



Traction of Growth Acciding to Lacif Group, 1993-2012

Source: Statistics come from the table at http://emlab.berkeley.edu/~saez/tabfig2012prel.xls (rankings are for tax filing units) (income does not include government transfers, such as Social Security, Unemployment Benefits, Welfare Payments, etc.)

Union Membership and Middle Class Income Share



Union Membership vs. Income Inequality



Source: Gordon, Colin, "Union Membership and the Income Share of the Top Ten Percent," Working Economics: The Economic Policy Institute Blog, http://www.epi.org/blog/union-membership-income-share-top-ten-percent/ (downloaded 1/27/14)

Minimum Wage 2013-2014

